





Universe of Elegant













WELCOME TO OUR WORLD

BELL: The name is well versed for its trust, legacy and quality ceramic products. With the same passion and vigor, SLIM BELL have ventured into the Premium Quality Decorative Laminates sector.

SLIM BELL brings you world class premium quality decorative laminates aiming at the latest cutting edge machinery synchronized with the ultra-modern manufacturing facilities with the technical support from a Korean company to satisfy your quench of art, décor and style of the future.

OUR RANGE OF PRODUCTS

Laminates

Premium Quality Decorative Laminates Ranging from 0.8mm to 1.0mm.









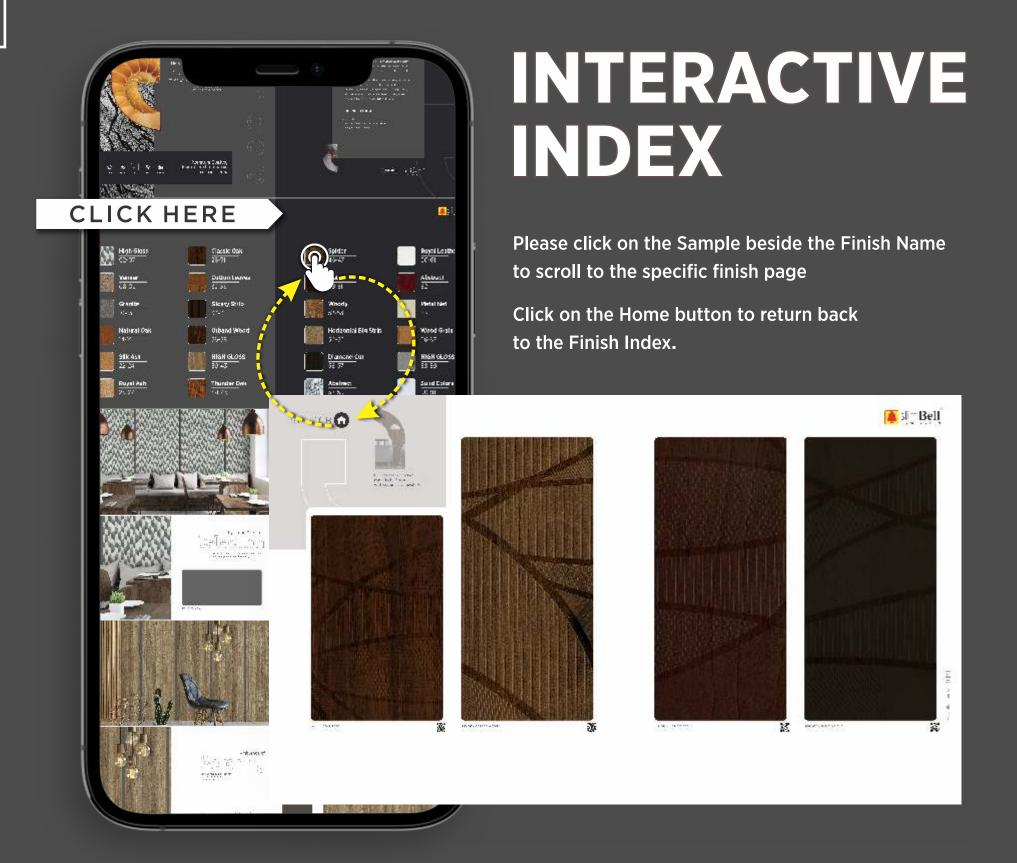








Premium Quality Decorative Laminates PRODUCT: 0.8 MM





- 1. Open downloaded e-PDF on any device.
- 2. Browse through our entire collection right on your fingertips.
- 3. Like a product or design? Click anywhere on the product to open its dedicated webpage.
- 4. Here you will find the following details about the

Product you chose:

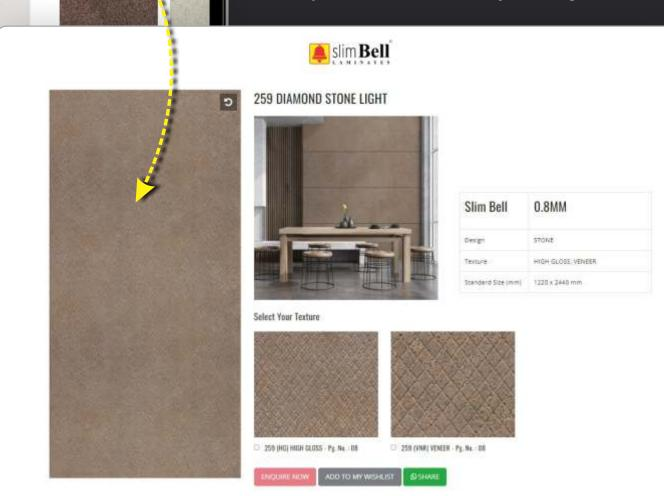
Full Sheet View

CLICK HERE

- **Application Preview**
- Available Textures
- Technical Details

Option to send an enquiry

5. You can find the same information about all the products in the PDF by clicking on them.





O INTERACTIVE FINISH INDEX



High Gloss 02-07



Classic Oak 28-31



Veneer 08-09



Cotton Leaves 32-33



Granite 10-13



Glossy Strip 34-35



Natural Oak 14-21



Urband Wood 36-38



Silk Ash 22-24



HIGH GLOSS




Royal Ash 25-27



39-43



Thunder Oak 44-45



Spider 46-47



Royal Leather 60-61



Matt 48-51



Abstract 62



Woody 52-53



Metal Net 63



Horizontal Big Strip 54-55



Wood Grain 66-87



Diamond Cut 56-57




HIGH GLOSS 88-89,



Abstract 58-59




Solid Colors 90-91









167 HG / Misty Gray

697 HG / Illusion









Ambience of


You can develop a decor with your personal touch of creativity and our talent











699 HG / Travertino













A Distinguished

Build a home of your dreams with our dreamy designs of laminates for your taste



167 HG / Misty Gray











258 HG / Diamond Stone Dark











258 VNR / Diamond Stone Dark







687 MT/ Paladina Gray

687 GN / Paladina Gray




688 MT / Paladina Ash





688 GN / Paladina Ash



685 GN / Paladina Brown



685 MT / Paladina Brown








686 GN / Paladina Cream







Aura of Aesthetic

Blend our creativity with your decor to achieve perfection

100% Phenolic ISO Certified

A grant and a




Spread of Spectacular

Designs

Embellish your decor with amazing and ravishing designs of laminates

100% Phenolic & Melamine Resin Ce

ISI Certifi Compar GN / Paladina G



Create a classy and fabulous decor with our fine designs of laminates







GRANITE




694 GN / Gray Granite



372 GN / Atlantic Granite





693 GN / White Granite




Our laminates will celebrate your decor with aesthetically pleasing designs

















NATURAL OAK











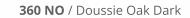


696 NO / Scorch Oak Dark















- Assorted Designs of

Embellish every surface with stylish designs

100% Phenolic S. Melamine Resin Certi

ISI Certified
Company

300 I 300 I


NATURAL OAK











355 NO / Cosmos Oak Dark





NATURAL OAK



Create a fresh vibe of beautiful and unique domestic bliss with ους laminates












103 HG / Frosty White



Delight everyone who enters your home with our laminates



357 NO / Jarama Oak Light







Design a new aura of your decor with our stylish laminates





Truly Beautiful and Charles Martic


Renovate your decor with our appealing laminates designed for your taste



375 SA / Japanese Ash Light












373 SA / Java Wood Light

376 SA / Japanese Ash Dark

165 SF / Black









Our laminates create an aura of ecstatic bliss at home





Add a layer of creative charm to your decor with our laminates

696 RA / Scorch Oak Dark



Catalog of Creative

Entice everyone with a delightful decor decorated with our laminates

Charismatic and Beautiful

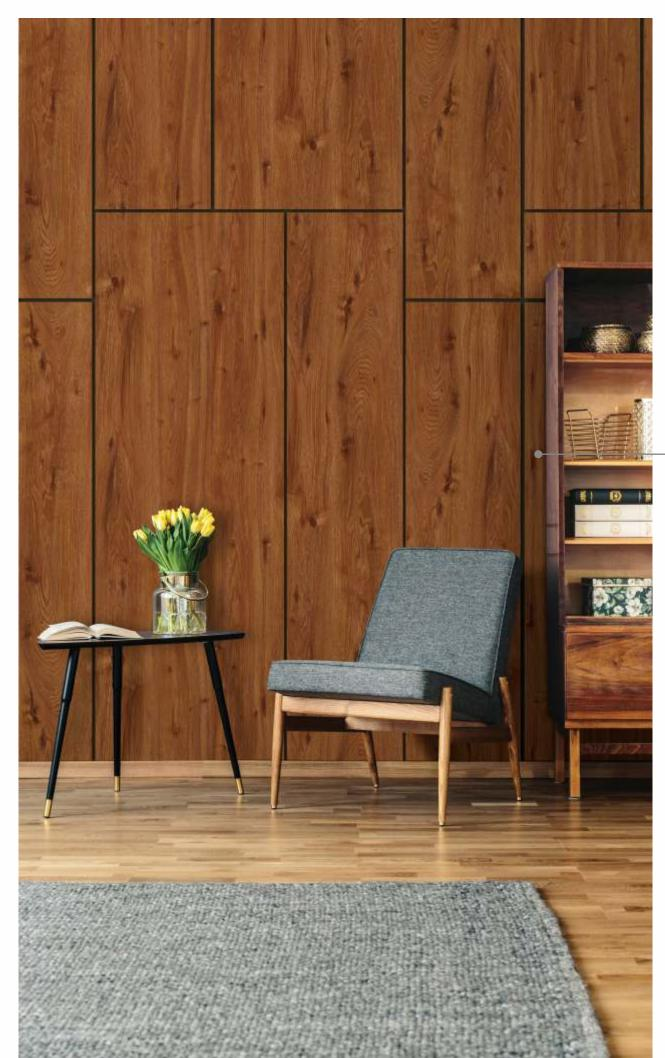
Stylish and Delightful designs to delight your decor

	ISC 9001:2 Comp
100% Phenolic & Melamine Resin	IS0 Certi
	18:20

ROYAL ASH











Add vibrance to your decor with our fresh designs





378 RA / Sauvage Oak Dark



165 SF / Black

377 RA / Sauvage Oak Light

















llaminates.com







CLASSIC OAK














317 CO / Sap Oak Light













Give an edge of charming beauty to your decor with our laminates





Designs designed with

Calent

Our laminates can drive your decor to a new beautiful location of picturesque beauty

	ISO 9001:201 Compan
100% Phenolic & Melamine Resin	ISO Certifie
	CW(T : 20224)
Borer & Termite	ISI Certi


COTTON LEAVES



357 CL / Jarama Oak Light




We create dashing laminates with a pinch of blissful creativity









mon se

337 CL / Makore Wood







Make every dull surface of your home glow with happiness and creativity of our designs of laminates



340 GS / Cana Walnut Brown




433 GS / New Country Light




434 GS / New Country Dark








Delightfully Delicate and



Attractive and Colourful

320 UB / Jungle Wood







Dynamic and Desirable



Our designs will embolden your



165 SF / Black





360 UB / Doussie Oak Dark



361 UB / Doussie Oak Light



321 UB / Aura Teak



URBAN WOOD



364 UB / Astella Dark



365 UB / Astella Light












HIGH GLOSS





165 HG / Black





Find a new and beautiful aura for your decor with our creativity



360 HG / Doussie Oak Dark



361 HG / Doussie Oak Light





















Characteristic Charm of

Add a layer of elegance and subliminal style to your decor with our laminates

100% Phenolic So Certific

ISI Certified Company

Palette of Pristine

We can create a distinguished and decorated decor with our beautiful laminates

100% Phenolic & Melamine Resin

ISO 0001:2015 Company ISO Certified

Termite ISI Co

Cooky Wood / Cherry

THUNDER OAK











Galaxy of Glowing

We can reimagine your decor with our revolutionary laminates





165 SF / Black

You can live in your home with a fresh and powerful

aura styled with our laminates















Our designs will adorn every inch of your home decor with our creative revolution







335 SP / Arizona Wood





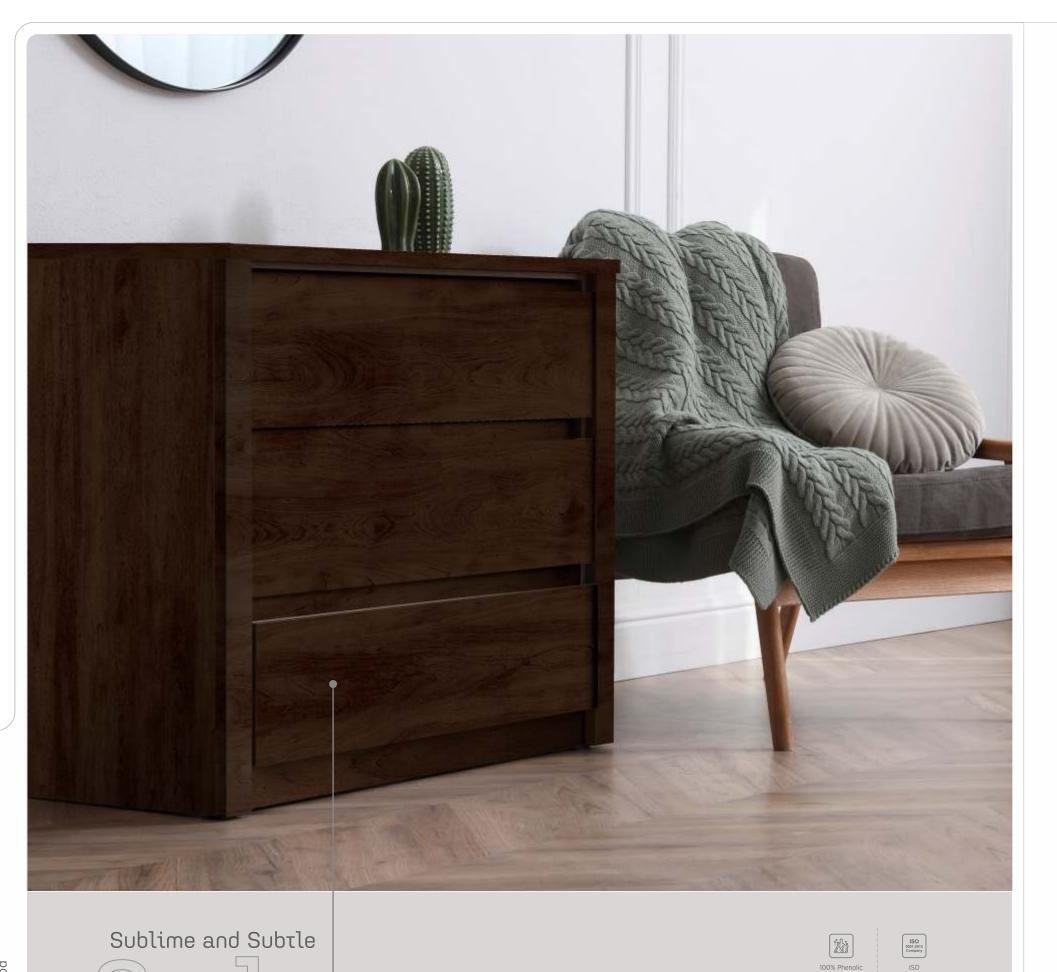




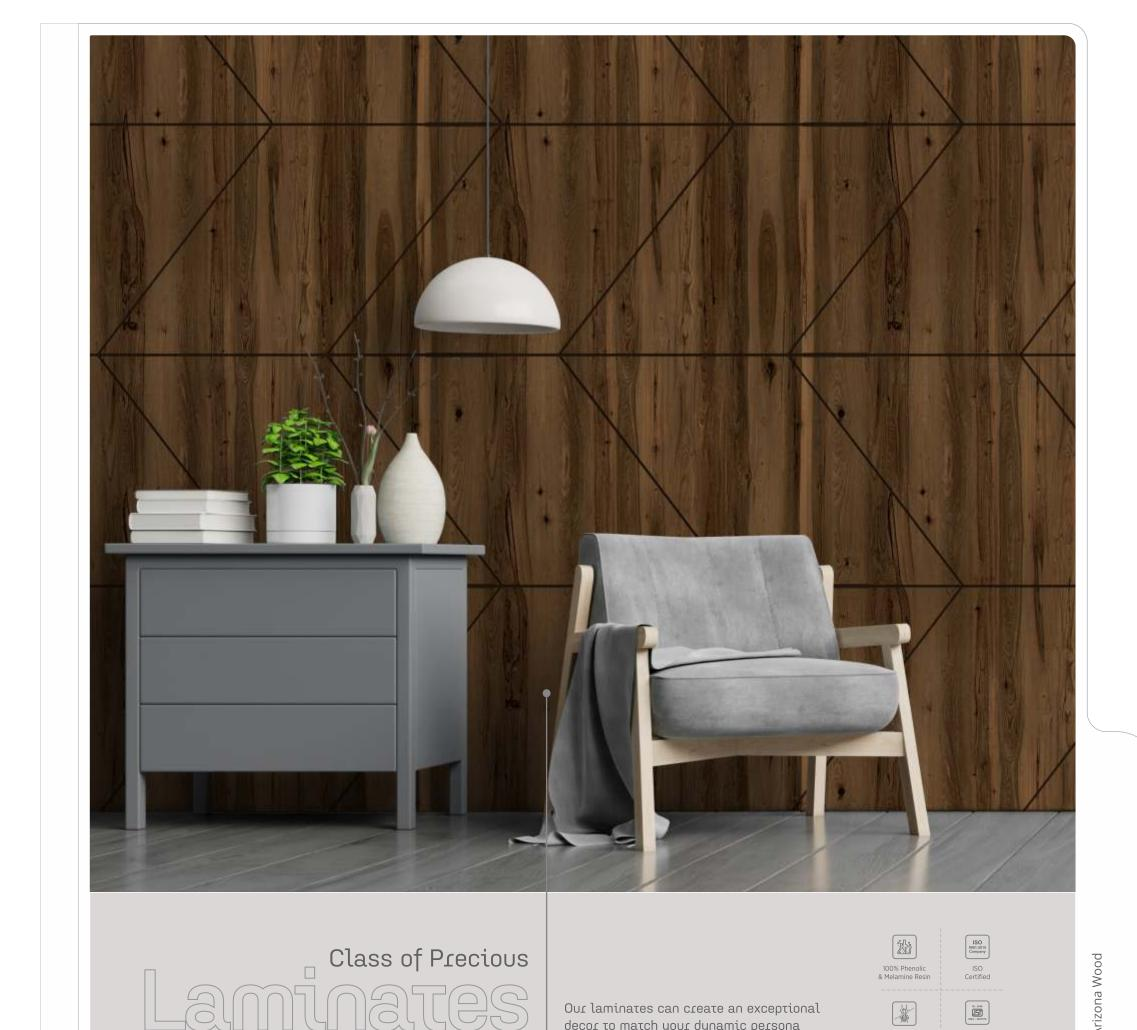
324 SP / Astoria Walnut







Our beautiful laminates can revamp your whole decor




Our laminates can create an exceptional decor to match your dynamic persona



374 MT / Java Wood Dark







Luminous laminate



We can celebrate your decor with our ecstatic and dashing designs











Reimagine your decor with our beautiful and contemporary laminates



357 MT / Jarama Oak Light

We create intelligent and beautiful designs to embellish your decor





358 MT / Jarama Oak Dark





























403 WD / Sulawezi Dark



405 WD / Sulawezi Brown












HORIZONTAL BIG STRIP












364 HBS / Astella Dark







Glow with Glorious

Choose a radiant decor with our beautiful and glowing laminates



Enhance your

Create a distinguished home decor with our new and exceptional laminates










325 DC / Mudrose



340 DC / Cana Walnut Brown












Our laminates will mesmerize everyone who enters your home













311 HG / Jacquard Brown



315 FB / Cardigan Gray



Our laminates will create a captivating and enchanting decor



163 HG / Slate Gray

163 FB / Slate Gray






Lavish and Plush

Our laminates come with a promise of sparkling glow



Lovely and Blissful

Use our laminates to develop an exceptionally artistic decor



Glorious and Creative

Our laminates come with a


100% Phenolic & Melamine Resin


Borer & Termite

ISI Certified

ROYAL LEATHER







103 RL / Frosty White



165 RL / Black 166 RL / Smoke Gray

Illaminates.com

ABSTRACT



103 FL / Frosty White

165 FL / Black

138 FL / Maroon



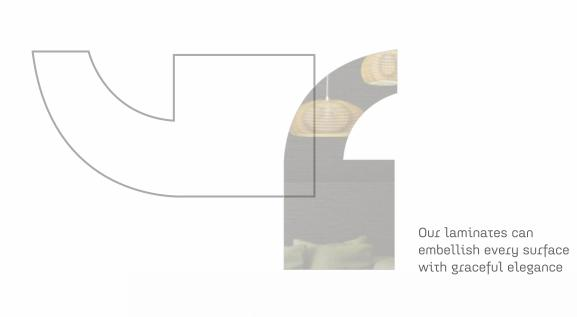
137 FL / Dark Plum








308 MN / Cuscino Coffee





619 MN / Titan Ivory



310 MN / Cuscino Brown







Decorative and Majestic

Sharpen your image with exquisite laminates designed for your decor



Elaborate and

Our laminates can recreate all your beautiful memories with colourful bliss

Create a vibe of elegant bliss at home with our laminates



Palette of Powerful

We love to create laminates that build a smashing aura of blissful life at your home.
Choose our laminates to recreate your lovely decor.

Our laminates are meant to bring all the elements of your home together. Choose our laminates to unify your decor beautifully.






































377 SF / Sauvage Oak Light













Refresh your decor with our refreshing and stylish designs of laminates



165 SF / Black



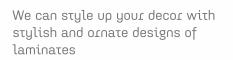


Develop a decor which our stylish and serene laminates



695 SF / Scorch Oak Light







696 SF / Scorch Oak Dark




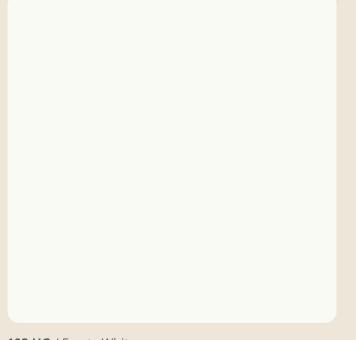












103 HG / Frosty White









365 SF / Astella Light



364 SF / Astella Dark






















363 SF / Nature Oak Light

361 SF / Doussie Oak Light



358 SF / Jarama Oak Dark









Luxury meets

Build a beautiful decor with our elegant and luxurious designs









410 SF / Imperial Walnut









We can add a new layer of luxury to your home with our laminates











322 SF / Grenada Pine Dark



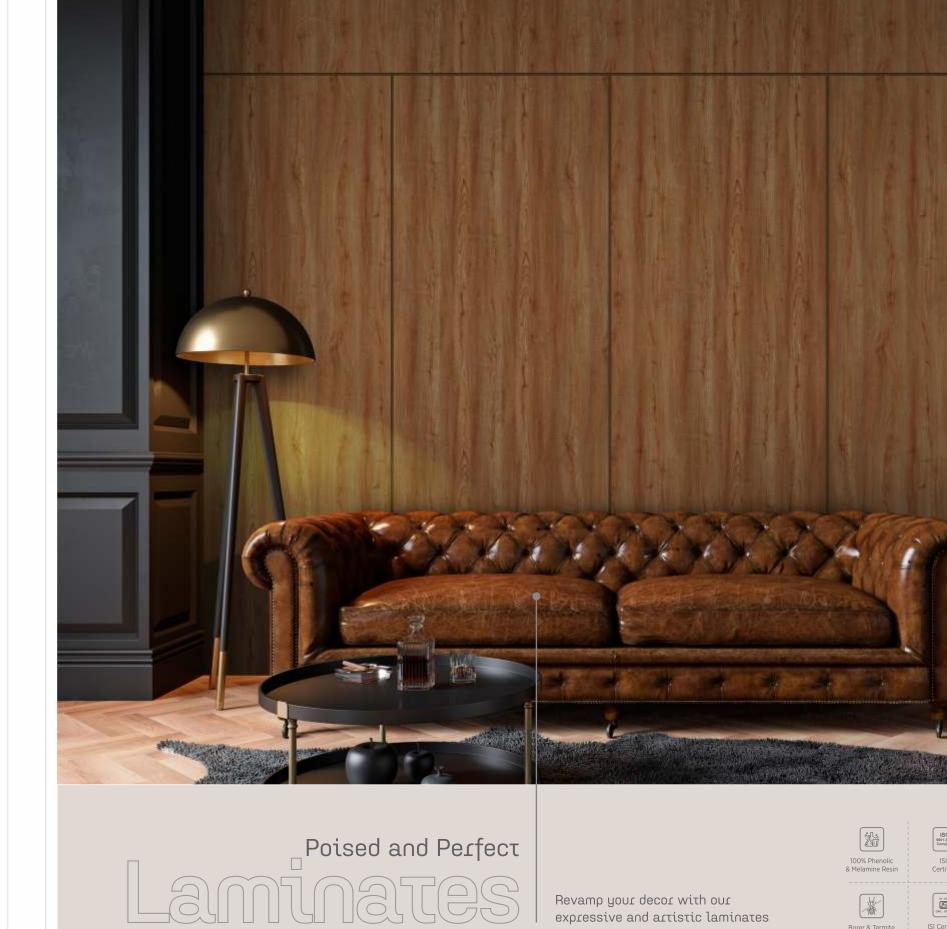
323 SF / Grenada Pine Light



Deluxe Designs of

Create a stunning and serene decor with our fabulous designs

OOW Phenolic ISO Certified








327 SF / Cherry Wood



381 SF / Radial Wood







325 SF / Mudrose



324 SF / Astoria Walnut





Dash of

We can make every surface look blissfully decorative and calm


100% Phenolic & Melamine Resin Cert

Borer & Termite Free

ISI Certified Company 381 SF / Radial Woo






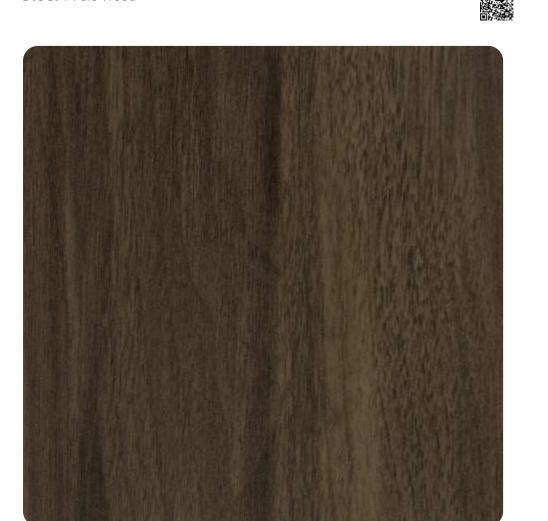




403 SF / Sulawezi Dark













341 SF / Cana Walnut Green




v.belllaminates.c

339 SF / Jag Wood









433 SF / New Country Light









402 SF / Moldau Acacia Brown



612 SF / African Olive Ivory



401 SF / Moldau Acacia Ivory







213 SF / Arosa Pear



214 SF / Cherry Pear



230 SF / Lorraine Cherry



231 SF / Nice Cherry



224 SF / Nyana Teak



251 SF / Kisantu Wenge





227 SF / Red Cherry



228 SF / Amber Cherry



229 SF / Cherry Tanessee 222 SF / Cherry Wood



225 SF / Teak



435 SF / Highland Pine





201 SF / Bavarian Beech



203 SF / Cherry Beech



223 SF / Nice Wood



226 SF / Red Wood





637 SF / Fantastic Wood Dark



641 SF / Mystic Red



241 SF / Sapeli



243 SF / Mahogany

202 SF / Ice Beech



242 SF / Sappelli Casco



409 SF / American Walnut



244 SF / Zebrawood Red



608 SF / Bamboo







623 HG / Titan Silver





620 HG / Titan Brown




619 HG / Titan Ivory







We can boost your decor with fabulous designs and a fine finish




101 HG / Cold White




103 HG / Frosty White




166 HG / Smoke Gray



112 HG / Ivory



118 HG / Tan



165 HG / Black



167 HG / Misty Gray




123 HG / Electric Blue




We create a youthful and serene decor with our extraordinary




135 HG / Cardinal Red



138 HG / Maroon



137 HG / Dark Plum



INDEX

Sr. No.	Design No.	Design Name	Finish	Page No.
	110.	T (d. 110		1101
1	101	Cold White	HG	89
2	101 103	Cold White	SF RL	90 61
4	103	Frosty White Frosty White	FL	62
5	103	Frosty White	HG	89
6	103	Frosty White	SF	90
7	111	Mysore Ivory	SF	90
8	112	lvory	HG	89
9	117	Coffee Brown	SF	90
10 11	118 118	Tan Tan	HG SF	89 91
12	121	Sky Blue	SF	91
13	122	Indigo Blue	SF	91
14	123	Electric Blue	HG	89
15	123	Electric Blue	SF	91
16	131	Misty Rose	SF	90
17 18	135 135	Cardinal Red Cardinal Red	HG SF	89 91
19	137	Dark Plum	FL	62
20	137	Dark Plum	HG	89
21	138	Maroon	FL	62
22	138	Maroon	HG	89
23	138	Maroon	SF	91
24	141	Banana	SF	91
25	145	Orange	HG	89
26 27	156 159	Hunter Green Dark Citrus	SF SF	91 91
28	161	Gray	SF	90
29	163	Slate Gray	FB	58
30	163	Slate Gray	HG	58
31	163	Slate Gray	SF	90
32	165	Black	RL	61
33	165	Black	FL	62
34 35	165 165	Black Black	HG SF	89 90
36	166	Smoke Gray	RL	61
37	166	Smoke Gray	HG	89
38	166	Smoke Gray	SF	90
39	167	Misty Gray	HG	89
40	167	Misty Gray	SF	91
41	201	Bavarian Beech	SF	86
42 43	202 203	Ice Beech	SF SF	86
44	213	cherry Beech Arosa Pear	SF	86 86
45	214	Cherry Pear	SF	86
46	222	Cherry Wood	SF	86
47	223	Nice Wood	SF	86
48	224	Nyana Teak	SF	87
49	225	Teak	SF	87
50 51	226 227	Red Wood Red Cherry	SF SF	87 86
52	228	Amber Cherry	SF	86
53	229	Cherry Tanessee	SF	86
54	230	Lorraine Cherry	SF	86
55	231	Nice Cherry	SF	86
56	241	Sapeli	SF	86
57	242	Sappelli Casco	SF	86
58 59	243 244	Mahogany Zebrawood Red	SF SF	86 87
60	251	Kisantu Wenge	SF	87
61	252	Golden Wenge	SF	87
62	258	Diamond Stone Dark	HG	8
63	258	Diamond Stone Dark	VNR	9
64	259	Diamond Stone Light	HG	8
65	259	Diamond Stone Light	VNR	8
66 67	308 310	Cuscino Coffee Cuscino Brown	MN MN	63 63
68	311	Jacquard Brown	FB	59
69	311	Jacquard Brown	HG	59
70	312	Jacquard Ivory	FB	59
71	312	Jacquard Ivory	HG	59
72	315	Cardigan Gray	FB	58
73	315	Cardigan Gray	HG	58
74	316	Palo Wood	SF	83

Sr. No.	Design No.	Design Name	Finish	Page No.
75			00	
75	317	Sap Oak Light	CO	30 52
76 77	317 317	Sap Oak Light	WD SF	78
78	318	Sap Oak Light Sap Oak Dark	CO	30
79	318	Sap Oak Dark	WD	52
80	318	Sap Oak Dark	SF	78
81	319	American Oak	CO	29
82	319	American Oak	SF	81
83	320	Jungle Wood	UB	36
84	320	Jungle Wood	HG	40
85	320	Jungle Wood	SP	47
86	320	Jungle Wood	SF	72
87	321	Aura Teak	UB	37
88	321	Aura Teak	SF	82
89	322	Grenada Pine Dark	SF	79
90	323	Grenada Pine Light	SF	79
91	324	Astoria Walnut	HG	42
92	324	Astoria Walnut	SP	47
93	324	Astoria Walnut	DC	56
94	324	Astoria Walnut	SF	81
95	325	Mudrose	CO	28
96	325	Mudrose	SP	46
97	325	Mudrose	DC	57
98 99	325 327	Mudrose Charry Wood	SF CO	81 28
100	327	Cherry Wood	HG	42
100	327	Cherry Wood Cherry Wood	DC	57
101	327	Cherry Wood	SF	80
103	335	Arizona Wood	SP	46
104	335	Arizona Wood	SF	80
105	337	Makore Wood	CL	33
106	337	Makore Wood	HBS	55
107	337	Makore Wood	SF	84
108	338	Pinara Wood	SF	79
109	339	Jag Wood	SF	83
110	340	Cana Walnut Brown	GS	34
111	340	Cana Walnut Brown	DC	57
112	340	Cana Walnut Brown	SF	83
113	341	Cana Walnut Green	SF	83
114	355	Cosmos Oak Dark	NO	18
115	355	Cosmos Oak Dark	TO	45
116	355	Cosmos Oak Dark	MT	50
117	355 356	Cosmos Oak Dark	SF	77
118 119	356	Cosmos Oak Light Cosmos Oak Light	NO TO	18 45
120	356	Cosmos Oak Light	MT	50
120	356	Cosmos Oak Light	SF	77
121	357	Jarama Oak Light	NO	21
123	357	Jarama Oak Light	CL	32
124	357	Jarama Oak Light	MT	51
125	357	Jarama Oak Light	SF	74
126	358	Jarama Oak Dark	NO	19
127	358	Jarama Oak Dark	CL	32
128	358	Jarama Oak Dark	MT	51
129	358	Jarama Oak Dark	SF	74
130	360	Doussie Oak Dark	MT	16-A
131	360	Doussie Oak Dark	NO	17
132	360	Doussie Oak Dark	UB	37
133	360	Doussie Oak Dark	HG	41
134 135	360 361	Doussie Oak Dark Doussie Oak Light	SF MT	75 16-A
136	361	Doussie Oak Light Doussie Oak Light	NO	16-A 17
137	361	Doussie Oak Light	UB	37
138	361	Doussie Oak Light	HG	41
139	361	Doussie Oak Light	SF	75
140	362	Nature Oak Dark	NO	20
141	362	Nature Oak Dark	CO	31
142	362	Nature Oak Dark	SF	75
143	363	Nature Oak Light	NO	20
144	363	Nature Oak Light	СО	31
145	363	Nature Oak Light	ТО	44
146	363	Nature Oak Light	SF	75
147	364	Astella Dark	UB	37
1/.2	36/1	Astella Dark	HG	30

Astella Dark HG 39

	Design	Design		Page
Sr. No.	No.	Design Name	Finish	No.
440		!! = !		
149 150	364 364	Astella Dark Astella Dark	HBS SF	54 73
151	365	Astella Light	UB	38
152	365	Astella Light	HG	39
153	365	Astella Light	HBS	54
154 155	365 372	Astella Light Atlantic Granite	SF GN	73 13
156	373	Java Wood Light	SA	23
157	373	Java Wood Light	MT	49
158	373	Java Wood Light	SF	66
159	374	Java Wood Dark	SA	24
160 161	374 374	Java Wood Dark Java Wood Dark	MT SF	48 67
162	375	Japanese Ash Light	NO	15
163	375	Japanese Ash Light	SA	22
164	375	Japanese Ash Light	SF	68
165 166	376 376	Japanese Ash Dark Japanese Ash Dark	NO SA	14 22
167	376	Japanese Ash Dark	SF	68
168	377	Sauvage Oak Light	RA	27
169	377	Sauvage Oak Light	HG	43
170	377	Sauvage Oak Light	SF	69
171	378	Sauvage Oak Dark	RA	26 43
172 173	378 378	Sauvage Oak Dark Sauvage Oak Dark	HG SF	70
174	381	Radial Wood	SF	80
175	401	Moldau Acacia Ivory	SF	85
176	402	Moldau Acacia Brown	SF	85
177	403	Sulawezi Dark	GS WD	34
178 179	403 403	Sulawezi Dark Sulawezi Dark	SF	53 82
180	405	Sulawezi Brown	GS	35
181	405	Sulawezi Brown	WD	53
182	405	Sulawezi Brown	SF	82
183 184	409 410	American Walnut Imperial Walnut	SF SF	86
185	410	Noce levanto	WD	76 53
186	411	Noce levanto	HBS	55
187	411	Noce levanto	SF	76
188	433	New Country Light	GS	35
189 190	433 434	New Country Light New Country Dark	SF GS	84 35
191	434	New Country Dark	SF	84
192	435	Highland Pine	SF	87
193	608	Bamboo	SF	87
194	611	African Olive Brown	SF	85
195 196	612 619	African Olive Ivory Titan vory	SF MN	85 63
197	619	Titan Ivory	HG	88
198	620	Titan Brown	HG	88
199	623	Titan Silver	HG	88
200	637	Fantastic Wood Dark	SF	87
201 202	641 685	Mystic Red Paladina Brown	SF GN	87 11
203	685	Paladina Brown	MT	11
204	686	Paladina Cream	GN	11
205	686	Paladina Cream	MT	11
206	687	Paladina Gray	GN	10
207 208	687 688	Paladina Gray Paladina Ash	MT GN	10 10
208	688	Paladina Ash	MT	10
210	693	White Granite	GN	13
211	694	Gray Granite	GN	13
212	695	Scorch Oak Light	NO	16
213 214	695 695	Scorch Oak Light Scorch Oak Light	RA SF	25 71
215	696	Scorch Oak Dark	NO	16
216	696	Scorch Oak Dark	RA	25
217	696	Scorch Oak Dark	SF	71
218	697	Illusion	HG	3
219 220	698 699	Pearl Marble Gray Travertino	HG HG	6 5
220	077	Haverullo	110	5

TECHNICAL SPECIFICATION



PROPERTIES	SPECIFIED VALUES AS PER IS:2046-1995	SLIMBELL CONFIRMS	
Thickness	0.8mm (+ -10%)	√	
Resistance to surface wear	350 (revolution)	✓	
Resistance to immersion in boiling water			
- Mass increase (%)	10.0 Max.	✓.	
- Thickness increase (9%)	11.8 Max.	✓	
Resistance to dry heat 180° C	Not worse than 4	✓	
Dimensional stability at deviated temperature			
- Longitudinal (%)	0.5 Max.	1	
- Transverse (%)	0.9 Max.	V	
Dimensional stability at 20° C			
- Longitudinal (%)	0.375 Max.	√	
- Transverse (%)	0.60 Max.	✓	
Resistance to impact by small diameter ball	20N Min.	✓	
Resistance to cracking	Not worse than 4	✓	
Resistance to scratching	2N Min.	✓	
Resistance to staining	Not worse than 5	✓	
Resistance to colour change (wool standards)			
- In Xenon arc light	Not worse than 6	✓	
- In enclosed carbon arc light	Not worse than 5	✓	
Resistance to cigarette burns	Not worse than 3	✓	
Resistance to steam	Not worse than 4	✓	
Appearance	Should be free from foreign particles	✓	

* All tests may not be valid for embossed & metallic laminates.

Product : High Pressure Decorative Laminated Sheet

Size : 2440mm x 1220mm (8'x4')

Thickness : 0.8 mm (other thicknesses available on request)

Products conformity to : British European Standard-BS EN 438, American Nema ID-3 BIS (Bureau of

Indian Standard) IS-2046.

Limited Warranty : Slimbell warranties that its products are reasonably free from manufacturing

defects. The products when properly used, will comply, with normal deviations, to related manufacturing specification. This warranty shall be limited only to the original buyer for a period of one (1) year from the date of dispatch by Bell. It excludes damage resulting from accidents, abuse or lack of care, improper use and / or any alternation. It is recommended that the product must be inspected prior to installation and our liability will be limited to the extent of the cost of the product only. Bell laminates are used for various applications, without the possibility of control over the manufacturing of the finished product. The company does not assume obligations or liabilities arising from the furnishing, sale, installation or repair, use or subsequent sale of any product, to any person or entity.

Care & Maintenance : Cleaning should be carried out with a soft moist cloth and warm soap solution. Do

not use detergents containing abrasive particles or excess soda.

 1. Sample presented are indicative of colour, pattern and surface finish but not of actual thickness. High gloss sheets are recommended for vertical application only.

2. Samples other than shown in here are available on request.



No claim will be entertained for air bubbles



Cutting a laminate sheet at an angle of 90 degree leads to development of cracks in corner after pasting. Therefore it is advisable to avoid cutting at an angle of 90 degrees.

art, décor and style









& Melamine Resin

ISI Certified Even Sanding By Company Double Head Tech.



- Old Jambudia, Pin-363 642, Morbi. (Gujarat) INDIA.
- **a** +91 2822 283924
- +91 96389 10898
- belllaminates@yahoo.in
- www.belllaminates.com

Follow us













Scan the QR code to view our catalogue



